ROLL NO.			_				_			
		l .	l	l		l .				ı

Indian National Junior Science Olympiad 2019

ANSWER KEY

Duration: Three Hours	Maximum Marks: 180
	Centre:

(Please do NOT write anything below)

	Correct (X)	Wrong (Y)	Not attempted	Marks(3X-Y)
Sec A [MCQ]				

		Q 31	Q 32	Q 33	Q 34	Q 35	Total
	Marks						
	Marks						
Sec B	Marks						
[Theory]		Q 36	Q 37	Q 38			
	Marks						
	Marks						
	Marks						

Total $A + B$	 		

HOMI BHABHA CENTRE FOR SCIENCE EDUCATION

Tata Institute of Fundamental Research V.N. Purav Marg, Mankhurd, Mumbai, 400 088

Instructions overleaf

Instructions

- Use only black or blue pen in this answer sheet. **Do not use a pencil.**
- Graphs/Diagrams may be drawn with pencil or pen.
- Write your roll number on top of every page in the space provided.
- Before starting, ensure that you have received a copy of this Answer Sheet containing a total of 16 pages (16 sides on 8 sheets).
- Answers for Section A have to be marked in the boxes provided in page 3 of this Answer Sheet.
- For Section A, you have to indicate the answers by putting a 'X' in the appropriate box against the relevant question number, as indicated below:

Q. No.	(A)	(B)	(C)	(D)
22				

Marking a cross means affirmative response (selecting the particular choice).

Do not use ticks or any other signs to mark the correct answers.

• Once marked, the answer should not be changed as far as possible. However in an extreme case, if you want to change the answer you can do so as shown below:

- For Section B, boxes are provided where you can show the calculations. Additional blank page is provided for rough work.
- In case you need extra space for rough work, you may request for additional blank sheets from the invigilator. Remember to write your roll number on the extra sheets and get them attached to your answer sheets.
- This Answer Sheet must be returned to the invigilator.

SECTION A: ANSWER KEY

Q. No.	(A)	(B)	(C)	(D)	Q. No.	(A)	(B)	(C)	(D)
1.			X		16.				X
2.					17.	X			
3.	X				18.				
4.					19.			X	
5.				X	20.			X	
6.				X	21.		X		
7.		X			22.				X
8.	X				23.			X	
9.			X		24.		X		
10.		X			25.				
11.				\times	26.				
12.					27.				
13.		X			28.			X	
14.				X	29.				
15.				X	30.				

	X	Y	Not attempted	
SECTION A				3X - Y =

SECTION B: ANSWER KEY

O T T T C T T O T T		
OUESTION	31 (9	MARKS)

(1.5 MARKS)

a.	b.	c.	d.
		X	

(B)

- (i) Value of the ratio obtained for plants in the sun: 1.71 (1.5 MARKS)
- (ii) Value of the ratio obtained for plants in shade condition: 2.236 or 2.24

(1.5 MARKS)

(C) (1.5 MARKS)

- (i) The values obtained in (B) support Hypothesis 1: _____
- (ii) The values obtained in (B) do not support Hypothesis 1:____X____

(D)

a.	b.	c.	d.
X			

(1.5 MARKS)

(E)

a.	b.	c.	d.
		X	

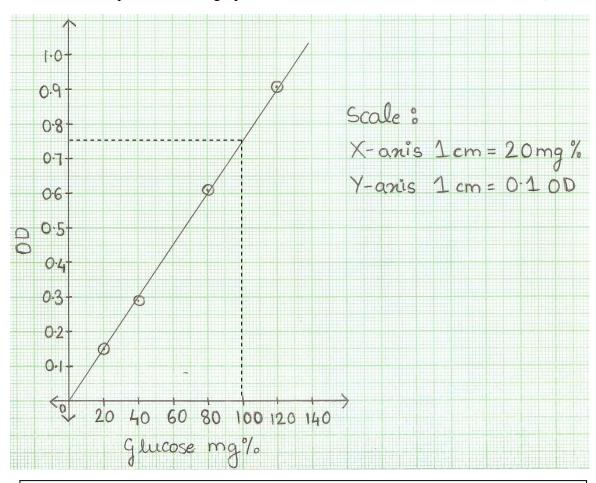
(1.5 MARKS)

QUESTION 32 (12 MARKS)

(A) Molar concentration of glucose in Rajesh's blood: 0.0055 or 0.0056

Show extrapolation in the graph and calculations in the box.

(3 MARKS)



Calculations:

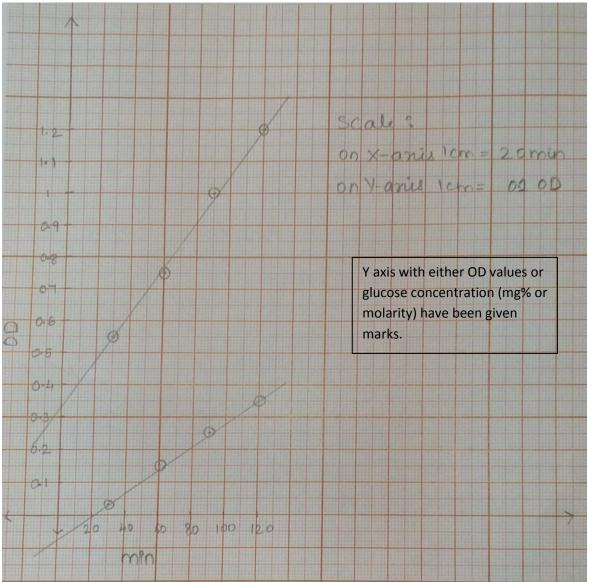
MW of glucose = 180

180 gm in 1 litre = 1M

0.1 gm in 100 ml = 0.0055 M

Alternate representations of the answer have been given marks.

(B) Graph: (3 MARKS)



(C) Answer: 120 mg% (118 – 122 mg% will be awarded full marks) (2 MARKS)

(D) Answer: $78 \text{ mg}\% \text{ or } 4.3 \text{x} 10^{-4} \text{M}$ (4 MARKS)

QUESTION 33 (9 MARKS)

(A)

i. Primary producer __Z___

(1.5 MARKS)

ii. Herbivore __Y___

(1.5 MARKS)

iii. Carnivore __X___

(1.5 MARKS)

(B)

(3 MARKS)

Calculations:

 $0.006 \times 200 = 1.2 g$

0.0025 X 40 = 0.1 g

Hence $0.1/1.2 \times 100 = 8.33 \%$

Answer: 8.33%

(C) Answer:

Day: 13-17

(0.5 MARK)

Activity: a

(1 MARK)

QUESTION 34 (13.5 MARKS)

(A) $2KMnO_4 + 5H_2C_2O_4 + 3H_2SO_4 \rightarrow K_2SO_4 + 2MnSO_4 + 8H_2O + 10CO_2$ (3.5 MARKS)

(B) (i) \underline{KMnO}_4 is an oxidising agent.

(1.5 MARKS)

(ii) $\underline{H_2C_2O_4}$ is a reducing agent.

(1.5 MARKS)

(C) Calculate the number of moles of oxalic acid reacted with the KMnO₄. (3 MARKS)

Calculations:

 $17.8 \times 10^{-3} \times 0.1 \times 5/2 = 4.45 \times 10^{-3}$ Moles of Oxalic acid

Answer: 4.45 X10⁻³ moles of oxalic acid

(D) Calculate the mass (in g) of CaCO₃ in the original sample. (2 MARKS)

Calculations:

100 X 4.45 X10⁻³

Answer: 0.445 g of CaCO₃

(E) Find the percent (%) of Na₂SO₄ present in the original sample. (2 MARKS)

Calculations:

(0.626-0.445) = 0.181 g $(100X \ 0.181) \ / \ 0.626 = 28.9\% \text{ or } 29\%$

Answer: <u>28.9 or 29%</u>

ROLL NO.			_			_			l

QUESTION 35 (6 MARKS)

(A)The heat absorbed by the water.

(4 MARKS)

Calculations:

q =(specific heat) $x m x \Delta t$

Where q is heat absorbed by the water,

m is mass of water in grams= 90 g

 Δt is the temperature change = 30.5 -29 = 1.5°C

 $q_{water} = [4.18 (J/g \cdot C) 4200 J] \times 90 g \times 1.5^{\circ}C$

Answer: $q_{water} = 564.3 \text{ J OR } 135 \text{ cal } \text{ OR } 567 \text{ J}$

(B) Heat evolved during the reaction of 17 g OH⁻ with 1 g H⁺.

(2 MARKS)

Calculations:

 $17 \text{ g} \quad \text{OH}^- \equiv 1 \text{mole OH}^-$

and 1 g $H^+ \equiv 1$ mole H^+ .

when 0.010 mol of H^+ and OH^- reacts, heat evolved is -564.3 J

Hence 1 mole of H⁺ and 1 mole OH⁻ on reacting may evolve

-564.3 / 0.01 = 56430 J = -56.43 kJ

Answer: - or + 56.43 kJ OR 56.7 kJ OR 13500 cal

ROLL NO.			_			_		

QUESTION 36 (10.5 MARKS)

(A) Calculate the number of moles of carbon atoms present in 100g of compound.

(2 MARKS)

Calculations:

$$\frac{(85.7 \text{ g C})(1\text{mol of C})}{(12.0 \text{ g C})} = 7.14 \text{ mol C}$$

Answer: 7.14 mol C

(B) Calculate the number of moles of hydrogen atoms present in 100g of compound.

(2 MARKS)

Calculations:

$$(14.3 \text{ g H})(1 \text{mol of H}) = 14.2 - 14.3 \text{ mol H}$$

(1.008 g H)

Answer: 14.2mol

(C) The empirical formula of the compound is : $\underline{CH_2}$

(1 MARK)

Calculations:

$$n = PV/RT = (1.00 \text{ atm}) (1.00 \text{ L}) = 0.04065 \text{ mol}$$

 $(0.0820 \text{ L atm K}^{-1} \text{ mol}^{-1})(300 \text{ K})$

Temperature of 273K will be considered for partial marks.

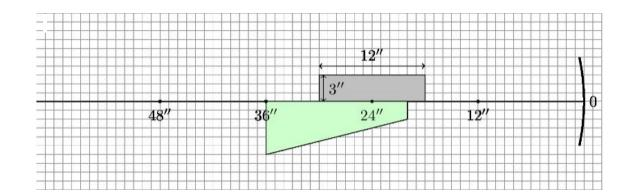
(E) Empirical formula units = 4

(2 MARKS)

(F) Molecular formula : C₄H₈

(1.5 MARKS)

QUESTION 37 (12 MARKS)



Calculations: Image distances and the magnifications at the various points are shown below.

Object distance, u"	18	20	21	24	27	30
Image distance, v"	36	30	28	24	$\frac{108}{5}$	20
Linear magnification, $m = \frac{v}{u}$	2	1.5	$\frac{4}{3}$	1	0.8	$\frac{2}{3}$
Size of image, $I = (m.3)$ "	6	4.5	4	3	2.4	2

This shows that magnification increases linearly as object distance decreases from the mirror.

Alternate solutions may exist. Correct methods to draw the image on the grid will be credited accordingly.

ROLL NO.		_			_		

QUESTION 38 (18 MARKS)

(A) (4 MARKS)

(i) Variable on x axis (X): L + e

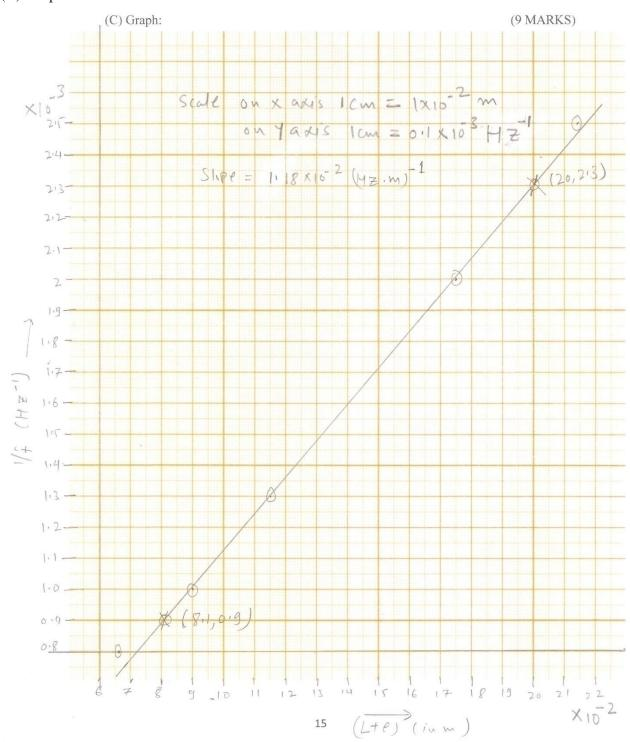
(ii) Variable on y axis (Y): $\frac{1}{f}$

Any correct set of variables which produces linear graph will be equally credited (for example 4(L + e) vs 1/f etc.).

(B) Table: (2 MARKS)

No.	Frequency f (Hz)	L(cm)	$X (L + e)$ $(\times 10^{-2} \text{ m})$	$\mathbf{Y}\left(\frac{1}{f}\right)$ $(\times \mathbf{10^{-3} Hz^{-1}})$
1	400	19.9	21.4	2.50
2	500	16.0	17.5	2.00
3	750	10.0	11.5	1.33
4	1000	7.5	9.00	1.00
5	1250	5.1	6.60	0.80

(C) Graph:



Calculations:

$$\frac{1}{f} = \frac{4}{c}(L+e)$$

Where c is the speed of sound. For the plotted graph:

Slope of the graph =
$$\frac{4}{c}$$
 = 1.18 × 10⁻² (Hz · m)⁻¹

Speed of sound in air $c = 3.39 \times 10^2 \text{m/s}$

Range of slope = $0.0124 - 0.0108 (Hz \cdot m)^{-1}$

(D) Speed of sound in air = $3.23 \times 10^2 - 3.70 \times 10^2$ m/s (3 MARKS)

****** END OF SECTION B ******